**Since 1982** 

# TRAD@

**Defining the Details** 

# **Purchasing Guide**







0774 AB • Reims Door Lever Featured in: Gia Renovations Image Credit: Martina Gemmola / @gemmola

# **Selecting Your TradCo Hardware**

At TradCo we believe that when a house is finished with care it transforms – it becomes a home – a part of people's lives.

This hardware guide has been created to share our passion for design and to assist you to realise your design aspirations.

We know that selecting the right hardware for your home or project can be a daunting task, so we want to simplify that process.

By following each step in our hardware guide we'll help you find the right styles, finishes and accessories to suit your home.

For further information and assistance please visit our website: **tradco.com.au** 

#### Step 1

Determine the architectural style of your home and select complementary door furniture

#### Step 2

Select a finish to complement the colour scheme and style of your home

#### Step 3

Determine whether your door needs a lock and choose the correct locking mechanism

#### Step 4

Select the right hinges for your needs, available in a range of matching finishes

#### Step 5

Select matching accessories to your selected door furniture

## Colonial







2005 21371 UPB

#### Queenslander





# Victorian







0907 CP

1040 CP

## Federation/Edwardian







0854 AB

0786 AB

#### Art Deco









0804 CP

# Bungalow





1060 AC



0728 AC


#### **French Provincial**





Image: Oswald Homes

#### Mediterranean





# Modern Farm House







**Step 2**Select a finish to complement the colour scheme and style of your home:

# Polished Brass (PB) Durability A warm accent 1 10 A classic polished and lacquered finish. Finish will age and tarnish over time, developing a unique character. Satin Brass (SB) Durability Soft pops of colour 10 Lightly brushed on a polishing wheel for a contemporary look. To keep Satin Brass looking stunning yearround, keep dry and clean regularly with a soft cloth. Unlacquered Polished Brass (UPB) Durability Classic aged charm 10 A classic polished and unlacquered finish. Designed to age gracefully and naturally, the unlacquered polish will wear through use to develop distinct colour and a timeless aged look. Unlacquered Satin Brass (USB) Durability Contemporary meets classic 10 Lightly brushed on a polishing wheel for a contemporary look. This modern unlacquered finish will age naturally over time to offer seamless application in both classic and contemporary spaces. Antique Brass (AB) Durability Earthy undertones 1 10 Each product in this finish is hand aged, meaning each product has its own distinct variation and depth of colour, reflecting a mix of lighter and darker finishes. This unique finish is designed to wear and age naturally over time, developing beautiful variations in the depth of colour.

 $\begin{array}{l} \textbf{Step 2} \\ \textbf{Select a finish to complement the colour scheme and style of your home:} \end{array}$ 

Antique Copper (AC)		Durability	
	A great heritage look		
	<ul> <li>Each product in this finish is hand aged, meaning each product has its own distinct variation and depth of colour.</li> <li>Designed to age, this finish will continue to wear and form distinct characteristics that look beautiful at every stage of its life.</li> </ul>	1	10
Matt Black (MB)		Durability	
	Timeless all rounder		
	This highly-durable finish is achieved through powder-coating or an ageing process depending on the product.	1	10
Chrome Plate (CP)		Durability	
	Sleek and adaptable		
	<ul> <li>Chrome plating not only looks stunning but is incredibly durable.</li> </ul>	1	10
	<ul> <li>This finish will remain at its best for years to come with occasional cleaning to maintain its lustre and brightness.</li> </ul>		
Satin Chrome (SC)		Durability	
	Modern and refined		
	<ul> <li>We achieve this finish by carefully brushing Chrome Plate to remove shine and develop a sleek satin finish.</li> </ul>	1	10
	<ul> <li>Occasional cleaning will keep this highly- durable finish looking its best for years to come.</li> </ul>		
Rumbled Nickel (RN)		Durability	
	Character filled		
	<ul> <li>This unique finish is achieved through traditional methods to create something truly special.</li> </ul>	1	10
	Nickel-plating is aged before each product is 'rumbled' with small stones to reveal glimpses of the nickel through the antique finish.		

# Polished Nickel (PN) Elegant neutral A highly durable finish that is warmer than chrome. Durability 1 10

 Highly polished nickel-plate gives this finish its beautiful depth of colour.
 Regular cleaning will maintain the

lustre of this finish.

10

# Satin Nickel (SN) Understated and chic



Soft to the touch and exhibiting warm hues.

 To achieve this finish, nickel-plated brass is very lightly linished, before being plated with satin nickel.

Other finishes you may come across

**BR** - Brown

**BL** - Black

**WH** - White

IV - Ivory

PM - Polished Metal

AF - Antique Finish

**PVD -** Anti-tarnish Brass

**EB** – Electro-plated Brass

#### Step 3

#### Choose the correct locking mechanism:

#### Passage Set

Used when a door doesn't need to be locked.




#### Lever on Rose Passage Set

Used when a door doesn't need to be locked.



#### **Privacy Set**

Ideal for bathrooms, they have a thumb turn for privacy.



#### Lever on Rose Privacy Set

Ideal for bathrooms, they have a thumb turn for privacy.



#### **Rebated Locks**

Rebated doors are commonly referred to as french doors, they are designed to interlock to avoid swinging open.



#### Choose the most appropriate hinge for your door type - consider height, weight and door thickness.

All TradCo hinges are solid brass and supplied with matching stainless-steel screws, solid brass screws are also available.



#### **Ball Bearing**

- A premium hinge
- Durable, smoother and quieter
- Can be used on solid core doors, both external and internal (including some oversized doors)



#### Fixed Pin (Butt Hinge)

- Standard choice for internal or external doors which are not too heavy
- Mortice flush into jam and door



#### Hirline

- Easy to install, don't need to be recessed into door
- For internal light-weight doors



#### Loose Pin

- Loose pin enables easier removal of doors; simply remove the pin rather than unscrewing the hinge
- For internal doors only



#### **Broad Butt**

- Great for doors that need a wide throw or to open parallel to the wall
- Often used on double or french doors



#### Lift Off

 Typically used on toilet and bathroom doors so that in an emergency the door may be removed easily without unscrewing the hinge



#### **Parliament**

 A traditional version of the Broad Butt hinge Match your lever or knob to other front door accessories. For example, knockers, bells and centre door knobs.





1258 CP





1308 CP

Image Credit: Sen Built

Don't forget other elements of your door for example, bolts and door stops.










1412 AC

1513 AC

1509 AC

It's important to also tie in lock elements such as cylinders, faceplate, privacy turns and escutcheons (depending on the lock functionality needed).









2187 MB

2057 MB

2055 MB

## Match your lighting and electrical fittings.











5349 MB

Find matching window fittings to suit, such as stays, sash lifts and window fasteners.



Image Credit: Hilary Walker







2311 AB



2302 AB

## Carry through to your kitchen cabinetware fittings.



Image Credit: Abbie Melle



9693 MB



9565 MB



9689 MB

